



# Health Fitness System User Guide

Health Fitness System user guide





# Table of contents

Table of contents	2
Entry to the System	3
Navigate to the EHS System	3
Log in	4
Fitness Services	4
My Applications	5
Search for a Fitness Application	5
Adding New Fitness Applications	6
Edit Application	15
Print Fitness Payment Report	
Print Fitness Application Form	21
Payment	24
Rejected Applications	27
Search for a Fitness Application (Rejected Applications)	27
Edit Rejected Application	



### Entry to the System

The EHS system can be accessed through the following link: https://fitness.ehs.gov.ae/

### Navigate to the EHS System

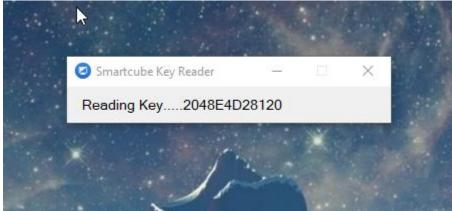
In the beginning when moving to the site of the EHS system, the login page is displayed with the option of **Sign in with UAE PASS** through which the user can access the system, it also allows the new user to register in the system By clicking on the + **Create A New Account** drop down with Company and Typing Center options, you can also change the language by clicking on the Arabic, as shown in figure below.

مؤسسة الإمارات للخدمات الصحية Emirates Health Services		
		🖉 (40 العربية
<u></u> "	you require any assistance during the login process, please feel free to get in touch with the SmartCube support team at 043288863 or via email at supportmoh@smartcube.co.	
	Image: Trusted digital identity for all citizens, residents and visitors.         Image: Trusted digital identity for all citizens, residents and visitors.         Image: Trusted digital identity for all citizens, residents and visitors.         Image: Trusted digital identity for all citizens, residents and visitors.         Image: Trusted digital identity for all citizens, residents and visitors.         Image: Trusted digital identity for all citizens, residents and visitors.         Image: Trusted digital identity for all citizens, residents and visitors.         Image: Trusted digital identity for all citizens, residents and visitors.         Image: Trusted digital identity for all citizens, residents and visitors.         Image: Trusted digital identity for all citizens, residents and visitors.         Image: Trusted digital identity for all citizens, residents and visitors.         Image: Trusted digital identity for all citizens, residents and visitors.         Image: Trusted digital identity for all citizens, residents and visitors.         Image: Trusted digital identity for all citizens, residents and visitors.         Image: Trusted digital identity for all citizens, residents and visitors.         Image: Trusted digital identity for all citizens, residents and visitors.         Image: Trusted digital identity for all citizens, residents and visitors.         Image: Trusted digital identity for all citizens, residents and visitors.         Image: Trusted digital idents and visitors.	

### Login Page

If the type of the user is Company/Typing Center you need to install the Key Reader by clicking on the Download Key Reader link.

After that, you need to open the address key program as shown.



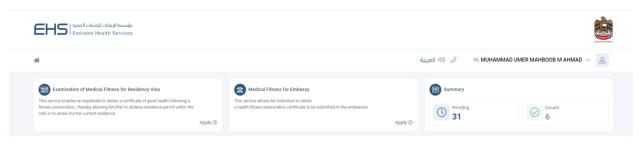
Health Fitness System user guide



### Log in

User will Logging into the EHS system with UAE PASS as shown in above **Login Page** figure. At first when logging into the EHS system there are three sections in the frame as shown in figure below, namely:

Examination of Medical Fitness for Residency Visa, Medical Fitness for Embassy and Summary.



Home page

### **Fitness Services**

The list of fitness services consists of two operations. The first operation is **My Applications**; the second operation is **Action Required** as shown in figure below.

Examination of Medical Fitness for Res	idency Visa	Medical Fitness for Embassy			Summary		
This service enables an expatriate to obtain a certific fitness examination, thereby allowing him/her to obta UAE or to renew his/her current residence.		This service allows the individual to obta a health fitness examination certificate to		Apply ⊙	C Pending 31	Sissued 6	
My Applications 37 Action Required 6							× Hide Filters
Search by Date of Birth O Application	n Date						
Application Number	From (Application Date)	To (Application Date)	Transaction Status Select Status	~ (	Q Search		

Fitness Services List



# My Applications

My applications is selected from the fitness services list's that you will be redirected to applications/inquire page. The page consists of four parts. The first part is adding new fitness applicant; second part is a search, third is Table of applications, the fourth is operation. As shown in figure below.

This service enables an expatriate	I Fitness for Residency Visa to obtain a certificate of good health following a ing him/her to obtaina residence permit within the sidence. Apply $$	Medical Fitness for Embassy This service allows the individual to obtain a health fitness examination certificate to be	submitted to the embassies	Apply ④	Summary Pending 59	Ssued 8
My Applications 71 Act Search by Date of Birth	tion Required 8 Application Date					×Hide Filters
Application Number	From (Application Date)	🛅 To (Application Date)	Transaction Status Select Status	~	Q Search	
Application Number	Applicant Name	Application Date	Date of Birth	Gender	Status	Actions
F0115D4F006B10	ASTER TADESSE MELKA استر تادیسی میلکا	⊞ 11/01/2024 12:27 PM	1/03/1986	• Female	Under Process	© 11 <sup>1</sup>
F0115D4F005B10	ZULFA MUHAMMED AHMED زلفه محمد احمد	⊞ 11/01/2024 12:23 PM	iiii 17/10/1995	• Female	Under Process	o à l'
F0115D4F004B10	MUHAMMAD UMER MAHBOOB MAHBOOB AHMAD محمد عمر محبوب محبوب أحمد	i 11/01/2024 10:42 AM	iiii 25/11/1989	• Male	Under Process	
E0115D4F003B1O	EUGENE DURAN CAYETANO یوجینی دوران گایتانو	⊞ 11/01/2024 09:36 AM	11/12/1991	<ul> <li>Male</li> </ul>	Under Process	

New Fitness Applications (Applications/Inquiry)

# Search for a Fitness Application

Select the application date or birth date from list and insert (from, to) or application number and click on the search button. To clear the data entered in the search field, press the reset button. As is in the following form

N	ly Applications 37 Action Required 6							× Hide Filters
	Search by Date of Birth O Application	n Date						
	Application Number	🛗 From (Application Date)	📅 To (Application Date)	Transaction Status Select Status	<u> </u>	Q Search	×Reset	





### Adding New Fitness Applications

In the application/inquiry page, the user can add a new application by clicking the **Apply** for **Examination of Medical Fitness for Residency Visa** button, as shown in above figure (New Fitness Applications (Applications/Inquiry)). You will be taken to a New/Renew applicant details page which consists of three sections; First **Residency Visa Type** and **Residency Visa Submitted**, Second **Retrieve Personal Details** and Third **Additional Information**.

The first section is to select the **Residency Visa Type** and **Residency Visa submitted** for **Examination Of Medical Fitness for Residency Visa**, the second section is to **Retrieve Personal Details** by adding **Unified Number, Date of Birth and Gender** and click on **Verify Applicant** and third section is **Additional Information** by adding **Area, Screening Center, Profession, Mobile Number, Email, Alternate Sponsor Contact Number and Profile Picture** as shown in the figure below.





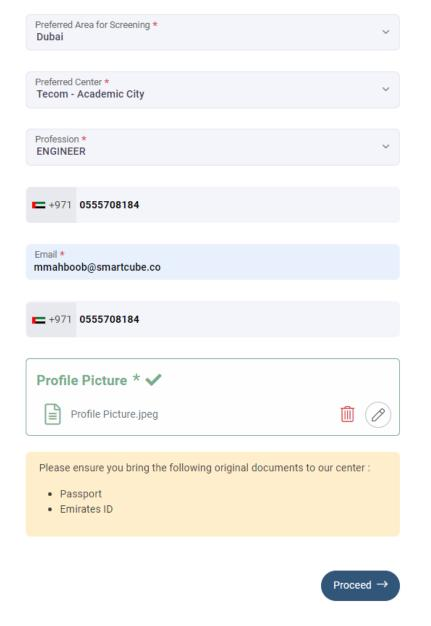
### Examination Of Medical Fitness For Residency Visa

•	<b>D</b>	
Application Details (Step 1/2)	Review Application ( S	tep 2/2 )
Select residency visa applicatio	n type ?	
New	Renew	
Identify where the application fo	or residency visa was submit	ted ?
Dubai	Other Emirate	
Retrieve Personal Details	5	
In order to complete the applica	tion, the following fields are i	required to retrieve
the necessary information.	alon, alo fonotning holdo alo i	
Unified Number * 223390849		
2200,004,7		
Date of Birth *		
25/11/1989		
Gender		
Female Ma	le	
	V	erify Applicant
We have successfully retriev		
You can review the retrieved	information in the next preview p	age.

New Fitness Application



### **Additional Information**



New Fitness Application



Note (1): Applicant personal details as Emirates Id / Unified Number and Gender will be auto filled based on the UAE pass logged in user.

Note (2): On Verify Applicant contact details as Mobile Number & Email will be auto filled and is in editable mode.

The applicant details page contains **Proceed** button, as shown in above figure.

For the Profile Picture method one is **My Device** and method two is **Scan**; we will start by entering Profile Picture from **My Device** mode. In this case, the user clicks the + icon, as shown in figure below.

Prof	ile Picture *	
	Use the plus button on the right to upload your document. Supported file types: .jpg .jpeg .png Maximum File	Ŧ
	Size: 1MB	My Device
		Scan
Pleas	e ensure you bring the following original o	documents to our center :
• F	Passport	
• E	mirates ID	

#### Upload Profile Picture

Then select the file you want to attach and then press the **Open** button, as shown in figure below.

💽 Open						×
$\leftarrow$ $\rightarrow$ $\checkmark$ $\uparrow$ $\square$ $\rightarrow$ Thi	is PC > Desktop > SmartCube > Projects >	Fitness >				
Organize 👻 New folde	tr					•
📰 Pictures 🛛 🖈 ^	Name	Date modified	Type Siz	ze		
Committee	User Manuals	2022-01-03 10:37 AM	File folder			
images	Users.txt	2021-05-25 9:43 AM		1 KB		
- Manager						
Reception						
🤞 Creative Cloud Fil						
📥 OneDrive - Persor						
💻 This PC						
3D Objects						
📃 Desktop 🛛 🗸						
File na	ame:			<ul> <li>✓ All files (*.)</li> </ul>	*)	
				Open	c	Cancel

Choose Profile Picture

To edit the Profile Picture, click the edit icon again and choose the Profile Picture you want.

Note: When choosing a Profile Picture, please note that it does not exceed 1 MB and format allowed (JPG, JPEG & PNG)



To delete Profile Picture click on Delete icon as shown in figure below.

Please ensure you bring the following original documents to our center :	Profile Picture *		
	images.jpg		1
<ul> <li>Desenort</li> </ul>	Please ensure you bring	the following original docu	ments to our center :
Emirates ID	<ul><li>Passport</li><li>Emirates ID</li></ul>		

Delete Profile Picture

When user clicks on Proceed button after enter all the information, Review Application page is open with all the applicant details and Fees Details as shown in figure below.

**Review Application** 





### Examination Of Medical Fitness For Residency Visa

Application De	etails ( Step 1/2 )	Review Application ( Step 2/2 )
	عمر محبوب محبوب احمد MUHAMMAD UMER MAH Examination Of Medical Fitnes	BOOB MAHBOOB AHMAD
Gender		Male
Date of Birth		25-11-1989
Profession		ENGINEER
Mobile Number:		0555708184
Email:		mmahboob@smartcube.co
Alternate Sponsor Cont	tact Number	0555708184
Residence\ Visa Issued	l Place	Dubai
Preferred Area for Scre	ening	Dubai
Preferred Center		Tecom - Academic City



#### Fees Details

Smart Cube Health Fitness Application	AED 5.00
Health Fitness	AED 250.00
Fitness Applications Entered By Individuals Or Companies	AED 10.00
A transaction of total amount <b>AED 265.00</b> Excluding bank service confirmation	ce charges will be initiated on your
-	

#### **Review Application**

To return to the application details page, click on **Back** button as shown in figure above.

When user clicks on the Proceed to Payment button after selecting the Payment Terms checkbox, user will be taken to the payment method page as shown in figure (Payment Method Page) above.

+ دنير الله	*	
	Smart Cube medical fitness Session time left: 00:04:23	
	Method Confirm	
	Select the required payment method	
	Card 🚥 📼	
Cancel Process	1	Calculate Price

### Payment Method Page

On Payment Method page, when user clicks on Calculate Price button, user will be taken to the Payment Confirmation page as shown in figure below.

+ تغيِّن اللغة



Smart Cube medical fitness Session time left: 00:00:30					
-		-0			
	Method	Confirm			
Description	Amount	Tax Amount (AED)	Quantity	Total With Tax Amount	
EHS Service Five	10 AED	0.00 AED	1	10 AED	
Total				10 AED	
Description	Amount	Tax Amount (AED)	Quantity	Total With Tax Amount	
DHS Service	10 AED	0.00 AED	1	10 AED	
Tetal				10 AED	
Description	Amount	Tax Amount (AED)	Quantity	Total With Tax Amount	
EHS Service Three	10 AED	0.00 AED	1	10 AED	
Total				10 AED	
Bank Fees					
Description	Amount	Tax Amount (AED)		Total With Tax Amount	
request fees	0.2 AED	0.01 AED		0.21 AED	
Total				0.21 AED	
Total Tax Total Amount					0. 30.

Powered By: 💓 ATB

+ تعير اللغة

Payment Confirmation Page

In case, POS Payment please follow below steps.

- 1- Turn POS the machine on.
- 2- Put the session token key in the POS.
- **3-** Complete the payment at the POS.
- 4- Get payment Details on the EHS fitness system.

In case, online Payment please follow below steps.

1- Click on the Proceed with Payment button.

2- Enter the Cardholder Name, Card Number, Month, Year and CVV.

3- Click on Pay Now button as shown in figure below.




Payment Page

Health Fitness System user guide

FAB



After successful payment **Customer Pulse Survey** pop up is opened on the screen for the customer feedback.



Customer Survey

After submitting the feedback Application submitted with successful payment screen is showing with the options of **Print Fitness Application Form**, **Print Receipt**, **Go to Home** and **Copy Receipt Number**.

EHS Emirates Health Services	
<sup>2</sup>	قي 🔄 العربية 🖒 🖉 العربية Hi, MUHAMMAD UMER MAHBOOB M AHMAD 🗸
Application Submitted No: F011504F002Ct0 Your application has been successfully submitted, we have already sent you the details to your email.	What's next ? Visit nearest screening center to proceed with your physical tests. You can download the application form and payment receipt from the link sent to your email and phone.
Processing Time: 1-2 Working days.	AED 30:217 Paid Receipt Number: 529727443535968769 D Copy
	Go to Home Print Fitness Application Form Print Receipt

Successful Payment



# **Edit Application**

To modify the request, select the application you want to edit, and then click on the edit icon. In this case, the application is opening in editable mode as shown in figure below.

alرات للخدمات الصحية Emirates Health	مۇسسة الإر Services						
				<sub>&gt;</sub> (◊⊅ العربية	) Hi, MUHAMMAI	OUMER MAHBOOB M AH	MAD V
	tain a certificate of good health following a im/her to obtaina residence permit within the	Medical Fitness for Embassy This service allows the individual to obtain a health fitness examination certificate to i		Apply ④	E Summary Pending 65	Sissued 13	
fy Applications 11 Action F	Required 4						× Hide Filters
Search by Date of Birth	Application Date						
Application Number	From (Application Date)	To (Application Date)	Transaction Status Not Completed	· ·	Q Search	×Reset	
Application Number	Applicant Name	Application Date	Date of Birth	Gender	Status	Actions	
F0115D4F002C10		₩ 12/01/2024 08:03 AM	<b>25/11/1989</b>	• Male	Not Completed	• 6	
F0115D4F014B10		iiii 11/01/2024 06:07 PM	m 11/09/1990	Female	Not Completed	• 2	
F0115D4F026A10		10/01/2024 09:27 PM	iii 01/07/1970	• Male	Not Completed	• 2	

Edit Application



### **Additional Information**

Preferred Area for Screening * Dubai	~
Preferred Center * Al Baraha	~
Profession * ENGINEER	~
<b>-</b> +971 <b>0555708184</b>	
Email * mmahboob@smartcube.co	
<b>-</b> +971 <b>0555708184</b>	
Profile Picture * 🗸	
Profile Picture.jpeg	)
Please ensure you bring the following original documents to our center : <ul> <li>Passport Required*</li> <li>Emirates ID Required*</li> </ul>	
Proceed -	*

### Edit Application Information

If you click on the **Proceed** button after modifying the information, updated information will be shown to the user on Review Application page as shown in figure below.





### Examination Of Medical Fitness For Residency Visa

Application Details ( Step 1/2 )	Review Application ( Step 2/2 )
MUHAMMAD	סבסב בסן סבופי UMER MAHBOOB MAHBOOB AHMAD Medical Fitness For Residency Visa New
Gender	Male
Date of Birth	25-11-1989
Profession	ENGINEER
Mobile Number:	0555708184
Email:	mmahboob@smartcube.co
Alternate Sponsor Contact Number	0555708184
Residence\ Visa Issued Place	Dubai
Preferred Area for Screening	Dubai
Preferred Center	Al Baraha

Updated Review Application





### Print Fitness Payment Report

To view the payment details, select the application in which you want to view the payment details from the application table, and then click on Print Fitness Payment Report icon as shown in figure below.

My Applications 61 Act	tion Required 4						× Hide Filters
Search by Date of Birth	Application Date						
Application Number	From (Application Date)	To (Application Date)	Transaction Status	· (	Q Search	×Reset	
Application Number	Applicant Name	Application Date	Date of Birth	Gender	Status	Actions	
F0115D4F001C10	MUHAMMAD UMER MAHBOOB MAHBOOB AHMAD محمد عمر محبوب محبوب احمد	前 12/01/2024 07:50 AM	<b>11/1989</b> (11/1989)	• Male	Under Process	() ()	D
F0115D4F012B10	NITISH CHOUDHARY BINDHYACHAL CHOUDHARY نیتیش شودری بیندیاشال شودری	⊞ 11/01/2024 03:51 PM	iiii 16/01/1988	• Male	Under Process		D
F0115D4F011B10	NITISH CHOUDHARY BINDHYACHAL CHOUDHARY نیتیش شودری بیندیاشال شودری	(Ⅲ 11/01/2024 03:45 PM	16/01/1988	• Male	Under Process	() ()	D
F0115D4F010B10	NITISH CHOUDHARY BINDHYACHAL CHOUDHARY نیتیش شودری بیندیاشال شودری	11/01/2024 03:39 PM	16/01/1988	• Male	Under Process	() ()	Ľ

#### Payment Receipt

You will open a new page to view the payment details, as shown in figure below. To print the receipt, press the **Print** button, to return to the main page, click the **Cancel** button.



Emirates H United Ar	lealth Service ab Emirates	EH	مات الصدية فالمتحــــدة	مؤسسة الإمارات للخد الإمــــارات لعـــربيـــــــــــــــــــــــــــــــــ	
, 529726427082229311 درهم 30.21	رقم الإيصال روني	إيصال دفع إلكتر		الصحة العامة	إدارة 
MUHAMMAD UMER MAHBOC	B MAHBOOB AHM	IAD	الاسم إنكليزي	12-01-2024	التاريخ
				محمد عمر محبوب محبوب احمد	الاسم
F0115D4F001C	10	معامله رقم	52972642	7082229311	ايصال رقم
		درهم	3	0.21	المبلغ الإجمالي
رمز الخدمة الرئيسي	رسوم الخدمة				وصف الخدمة
1142000399	10.00	شركات	سحية عن طريق الأفراد أو الش	الاستمارة الذكية لطلبات اللياقة الم	حصة الوزارة عن بيع
1142000394	10.00				اللياقة الصحية
1142000397	10.00		اقة الصحية	نن بيع الاستمارة الذكية لطلبات اللي	حصة المكعب الذكي ء
معية	ينة تيكوم - المدينة الج	المدي	) فرع ديي	الذكي لانظمة المعلومات (ش.ذ.م	اسم الكفيل المكعب المنطقة دبي
https	//www.mof.gov.ae/ar/	/mservices/indivio	L dual/indrevenu/pages/re	ب لاسترجاع هذه الرسوم على الرابد لثبوتيات , venue-refund.aspx	ملاحظات : 1 - يتم تقديم الطا مع استيفاء ال المطلوبة
	بريد الإلكتروني مذا الإجراء.	ستر كارت وإرسالها بال ى العملاء من اتخاد مثل	رئية لبطاقات الفيزا كارت أو الما، ت من المتلقي. أي ضرر يقع عل	شر أي معلومات أو أخذ الصور الضر لأية عملية سوء استخدام لتلك المعلوما	2 - يرجى عدم نا وذلك تفادياً لا

1 - For fees refund request apply on https://www.mof.gov.ae/ar/mservices/individual/indrevenu/pages/revenue-refund.aspx with all required documents.

2- Please don't send any information or scanned copy or your payment cards (e-dirham card or Visa/Master card) to avoid misuse of these cards from the reciever of the same. This is a security procedure applied in e-dirham system, you may send last 4 digits of the card

#### Payment Details

To print the receipt, press the **Print** button, to return to the main page, click the **Cancel** button as shown in figure below.



	nirates Health Servic			Print	1 sheet of paper
529726427	ited Arab Emirate رقرالإيصال 82229311		إدارة الصحة العامة	Destination	NPI489022 (HP LaserJet 🔻
	R MAHBOOB MAHBOOB AHN	AD الاسم إنكليزي	التاريخ 2-01-2024 الاسم محمد عبر محبوب م	Pages Copies	All •
حدمة الرئيسي		درهم 30.21	المبلغ الاجمالي وصف الخدمة	Color	Black and white
1142000 1142000 1142000	94 10.00	بات الليافة الصحية عن طريق الأفراد أو الشركات بة لطلبات الليافة الصحية	حصة الورارة عن بيع الاستمارة الذكية لطير الليافة الصحية حصة المكعب الذكي عن بيع الاستمارة الذكر	More settings	~
required documents 2- Please don't sen	بنة الكثريوني من الكثريوني ها الإجراء squest apply on https://www.mof.g	ات (ش خرم) فرغ دی المین انتخاب انتخاب المالی المین بنای المرابع المین المالی الم الم المالی المالی المالی المالی الم الم المالی المالی المالی المالی الم المالی المالی المالی المالی الم الم الم الم الم الم	السائری 2 - ورحد عدر تر ای سطرمات او اح ورالد عام لایه عملیه سره استخدا enue-refund.aspx with all ter card) to avoid misuse of		
					Print Cancel

Print Receipt





### Print Fitness Application Form

To print the application form, select the application you want to print from the application table, and then click on Print Fitness Application Form icon as shown in figure below.

My Applications 61 Ac	tion Required						× Hide Filters
Search by Date of Birth	Application Date						
Application Number	From (Application Date)	To (Application Date)	Transaction Status	· (	Q Search	×Reset	
Application Number	Applicant Name	Application Date	Date of Birth	Gender	Status	Actions	
F0115D4F001C10	MUHAMMAD UMER MAHBOOB MAHBOOB AHMAD محمد عمر محبوب محبوب احمد	⊞ 12/01/2024 07:50 AM	<b>E</b> 25/11/1989	• Male	Under Process	•	Ľ
F0115D4F012B10	NITISH CHOUDHARY BINDHYACHAL CHOUDHARY نیتیش شودری بیندیاشال شودری	⊞ 11/01/2024 03:51 PM	16/01/1988	• Male	Under Process	•	Ľ
F0115D4F011B10	NITISH CHOUDHARY BINDHYACHAL CHOUDHARY نیتیش شودری بیندیاشال شودری	⊞ 11/01/2024 03:45 PM	16/01/1988	• Male	Under Process	•	۵
F0115D4F010B10	NITISH CHOUDHARY BINDHYACHAL CHOUDHARY نیتیش شودری بیندیاشال شودری	⊞ 11/01/2024 03:39 PM	16/01/1988	• Male	Under Process	•	Ľ

### Print Application

A new page will be opened to the application as shown in figure below.



Emirat	tes Health Service 🗲	بؤسسة الإمارات للخدمات الصحية 👝 🛄	D
United	d Arab Emirates 드	بؤسسة الإمارات للخدمات الصدية إمـــاراتالعــربيــــةالمتدـــدة	Ш
		ارة الصحه العامه	וַר
52972744353596876	رقم الإيصال 59		
30.21 در هم			
	تشكل خطراً على الصحة العامة	طلب شهادة خلو من الأمراض التي	
	Date	12-01-2024	التاريخ
(A)	Medical Examination Center	، البراحة 	مركز اللياقة الصحية
	Application Type	جديد	نوع الطلب
خاتم الرسمى	Application Number	F0115D4F002C1O	رقم الطلب
ڪام الرسمي			
Applicant Details		ب الفحص	بيانات خاصىة بطاك
Arabic Name		<i>عمد عمر</i> محبوب احمد	الاسم عربي مد
English Name	NUHAMMAD UMER MAHBOOB MAHB	300B AHMAD	الاسم انجليزي
EIDA / EIDA application No.	الطلب 784198969965528	رتم الهوية أو ا Unified Number ( رتم الهوية أو ا	الرقم الموحد (849
Date Of Birth	Ge تاريخ الميلاد Ge	ذکر nder	الجنس
Nationality	Re؛ الجنسية باكستان	اسة 20220232746393 sidence Number	رقم اذن الدخول/ الاق
Profession		، بندس	المهنة مه
Email Address n	nmahboob@smartcube.co		البريد الإلكتروني
Mobile No	وبايل 0555708184	رقم الم	-
Sponsor Details			بيانات الكفيل
Sponsor Name		مكعب الذكي لانظمة المعلومات (ش.ذ.م.م) فرع دبي	اسم الكفيل ال
Phone Number	- الكفيل - الكفيل	ماتذ	

Application Form



To return to the application page, click the **back** button. To print Application Form, click the **print** button. As shown in figure below. When you click Print, the print screen will appear, as shown in figure below.

Emirates Health Service 📁 I C قامت الحديث	Print 1 sheet o
مؤسسة الإمارات للخدمات الصدية Emirates Health Service EHS الإمــارات العـريبـــةالمتحـــدة	
	Destination 🛛 🖶 NPI4B9022 (HP Laser)
إدارة الصحة العامة رئم الإسبان (1927/144353968769) رئم الإسبان (2017/144353968769) رئم الإسبان (2017/144353968769)	
زم ، روستان 8/ 329/2/44333998 / 09 در هر 3.22/12 در هر	
	Pages All
طلب شهادة خلو من الإمراض التي تشكل خطراً علي المسمة الغامة.	
التريخ Date 12-01-2024	Copies 1
مركز البائة السمية البراحة . مركز البائة السمية البراحة	
درع الملك جديد معنيد معنيد معنيد الم	Color Black and white
ركم الطلب F0115D4F002C1O دكم الطلب (ترمين	
	More settings
Applicant Details بيانك خاصة بطلب الفحص	more settings
الأسم عربي محدد عمر محبوب محبوب الحمد	
inglish Name MUHAMMAD UMER MAHBOOB MAHBOOB AHMAD الاسم تعفيزي	
الرئم المرح (Unified Number رغم اليورية أو الطلب (Inified Number 223390849) وكار الملب	
ه Of Birth <u>25-11-1989</u> تاريخ لميلاد Gender	
رغرائن الخرل/ الاقاسة [Residence Number 20220232746393 الجنسية باكستان	
Sfession سينت المهندي	
Email Address mmahboob@smartcube.co	
د المرابل (US55708184 درابل (US55708184 درابل (US55708184 درابل (US55708184 درابل (US55708184 درابل (US55708184	
Sponsor Details بيئت الكول	
اسم الكفول المكعب الذكي لانظمة المطومات (ش.ذ.م.م.) فرع ديني	
Alli الكنيل Phone Number 055969602	
	Print

#### Print Application Form

Then click the **print** button to print. To cancel, press the **cancel** button, as shown in above figure.



### Payment

For pay the application, select the application you want to pay from the application table, and then click on Proceed to Payment icon as shown in figure below.

My Applications 130 Action Requ	ired 14						× Hide Filters
Search by Date of Birth O Ap	plication Date						
Application Number	From (Application Date)	🛗 To (Application Date)	Transaction Status Ready to Pay	~ (	Q Search	×Reset	
Application Number Applic	ant Name	Application Date	Date of Birth	Gender	Status	Actions	
F0115D45006810		11:29 AM	iiii 26/10/1979	• Male	Ready to Pay	•	
E0115D45005810		11:14 AM	iiii 26/10/1979	• Male	Ready to Pay	•	
F0115D45018SCN			iii 01/01/1971 iii	• Male	Ready to Pay	•	
F0115D45016SCN		11:12 AM	iii 01/01/1971	Male	Ready to Pay	•	

#### Payment Application

You will be taken to the payment page that the payment is confirmed as shown in Figure (26).





### Examination Of Medical Fitness For Residency Visa

Application Details	s (Step 1/2) Review Application (Step 2/2)
ML	محمد عمر محبوب أحم UHAMMAD UMER MAHBOOB MAHBOOB AHMAD Examination Of Medical Fitness For Residency Visa New
Gender	Male
Date of Birth	25-11-1989
Profession	ENGINEER
Mobile Number:	0555708184
Email:	mmahboob@smartcube.co
Alternate Sponsor Contact I	Number 0555708184
Residence\ Visa Issued Plac	ce Dubai
Preferred Area for Screening	g Dubai
Preferred Center	Tecom - Academic City



### Fees Details

Smart Cube Health Fitness Application	AED 5.00
Health Fitness	AED 250.00
Fitness Applications Entered By Individuals Or Companies	AED 10.00
A transaction of total amount <b>AED 265.00</b> Excluding bank service charges will confirmation	l be initiated on your
I agree to all payment terms provided by the Ministry of Health and Prevention	1
← Back	Proceed to Payment $ ightarrow$

### **Review Application**

On Review Application page click on Proceed to Payment button after checking the Payment Terms checkbox user will be redirected to Payment Method page as shown in figure below.

ing the second	*	
	Smart Cube medical fitness Session time left: 00:04:45	
	Method Confirm	
	Select the required payment method	
	Card 💷 🖼	
Cancel Process		Calculate Price

#### Payment Method

Rest of the payment method is same as mentioned above.



# **Rejected Applications**

The page consists of two parts. The first part is search table; second part is Table of action required applications. As shown in figure below.

My Applications 86 A	action Required 4					×Hi	ide Filter
Search by Date of Bin	th O Application Date						
Application Number	From (Application Date)	🛗 To (Application Date)	Transaction Status Required more Inform	mation ~	Q Search	×Reset	
Application Number	Applicant Name	Application Date	Date of Birth	Gender	Status	Actions	
F0115D4F013B10	MUHAMMAD UMER MAHBOOB MAHBOOB AHMAD محمد عمر محبوب محبوب احمد	11/01/2024 03:58 PM	iii 25/11/1989	• Male	Required more Information	• 2	
E0115D4F014410	SYED NOORUL AIN ASHRAF SYED AHMAD ASHRAF سید نور عین اشرف سید احمد اشرف	⊞ 04/01/2024 04:43 PM	<b>a</b> 24/01/1999	• Male	Required more Information	• 2	
E0115D4F003410	MAHMOUD KAMEL YOUNES محمود کامل یونس	⊞ 04/01/2024 10:01 AM	iii 23/12/1989	• Male	Required more Information	• 2	
F0115D4F002RCN	MUJEEB UR RAHMAN TAJ UR RAHMAN مجيب الرحمن تاج الرحمن	m 27/12/2023 02:52 PM	10/04/1996	• Male	Required more Information	• 2	

**Rejected Applications** 

# Search for a Fitness Application (Rejected Applications)

Select the application date or birth date from list and insert (from, to) or application number and click on the search button. To clear the data entered in the search field, press the Reset button. As is in the following screen,

After the search is done on the rejected applications, the records will appear in the table, as shown in figure below.

My Applications 86 Ac	tion Required 4						× Hide Filte
Search by Date of Birth	Application Date						
Application Number	From (Application Date)	🛗 To (Application Date)	Transaction Status Required more Inform	nation ~	Q Search	×Reset	
Application Number	Applicant Name	Application Date	Date of Birth	Gender	Status	Actions	
F0115D4F013B10	MUHAMMAD UMER MAHBOOB MAHBOOB AHMAD محمد عمر محبوب احمد	⊞ 11/01/2024 03:58 PM	iiii 25/11/1989	• Male	Required more Information	• 6	
E0115D4F014410	SYED NOORUL AIN ASHRAF SYED AHMAD ASHRAF سيد نور عين اشرف سيد احمد اشرف	104/01/2024 04:43 PM	iiii 24/01/1999	• Male	Required more Information	• 2	
E0115D4F003410	MAHMOUD KAMEL YOUNES محمود کامل یونس	10:01 AM	☐ 23/12/1989	• Male	Required more Information	• 2	
F0115D4F002RCN	MUJEEB UR RAHMAN TAJ UR RAHMAN مجيب الرحمن تاج الرحمن	IIII 27/12/2023 02:52 PM	10/04/1996	• Male	Required more Information	• 2	

**Rejected Applications** 

مؤسسة الإمارات للخدمات الصدية EHS Emirates Health Services



# Edit Rejected Application

To edit the application, select the application you want to edit, and then click on the Edit icon as shown in figure below.

My Applications 86 Ac	ction Required 4						× Hide Filters
Search by Date of Birth	h O Application Date						
Application Number	From (Application Date)	To (Application Date)	Transaction Status Required more Inforr	mation ~	Q Search	×Reset	
Application Number	Applicant Name	Application Date	Date of Birth	Gender	Status	Actions	
F0115D4F013B10	MUHAMMAD UMER MAHBOOB MAHBOOB AHMAD محمد عمر محبوب محبوب احمد	⊞ 11/01/2024 03:58 PM	iii 25/11/1989	• Male	Required more Information	0	
E0115D4F014410	SYED NOORUL AIN ASHRAF SYED AHMAD ASHRAF سید نور عین اشرف سید احمد اشرف	⊞ 04/01/2024 04:43 PM	iiii 24/01/1999	• Male	Required more Information	• 2	
E0115D4F003410	MAHMOUD KAMEL YOUNES محمود کامل یونس	10:01 AM	iii 23/12/1989	• Male	Required more Information	• 2	
F0115D4F002RCN	MUJEEB UR RAHMAN TAJ UR RAHMAN مجيب الرحمن تاج الرحمن	m 27/12/2023 02:52 PM	10/04/1996	• Male	Required more Information	• 2	

Edit Rejected Application

You will be redirected to the page to edit the application. The user can only modify these fields: **Visa Type**, **Mobile Number**, **Email**, **Alternate Sponsor Contact Number** and **Profile Picture** for **Examination of Medical Fitness for Residency Visa** applications as shown in figure below.



# Examination Of Medical Fitness For Residency Visa

Required More Information Required More Information
Application Details (Step 1/2) Review Application (Step 2/2)
Select residency visa application type ?
New     Renew       Identify where the application for residency visa was submitted ?
Dubai     Other Emirate       Retrieve Personal Details
In order to complete the application, the following fields are required to retrieve the necessary information.
Unified Number <b>*</b> 223390849
Date of Birth * 25/11/1989
Female Male



### **Additional Information**

Preferred Area for Screening * Dubai		~
Preferred Center * Tecom - Academic City		~
Profession * PROFESSIONALS ENGINEERING SCE		~
<b>+</b> 971 <b>0555708184</b>		
Email * mmahboob@smartcube.co		
<b>•</b> +971 <b>0561680204</b>		
Profile Picture *		
ac55eeb3-1a60-4943-957e- be3788667426.jpg	۲	
Please ensure you bring the following original doo	cuments to our	center :
<ul> <li>Passport Required *</li> <li>Emirates ID Required *</li> </ul>		
		Proceed →

#### Rejected Application Form

To save the edits, click the **Proceed** button, as shown in figure above.